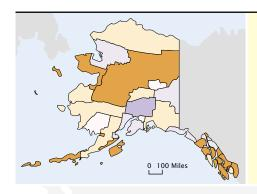
## White Not Hispanic or Latino Origin

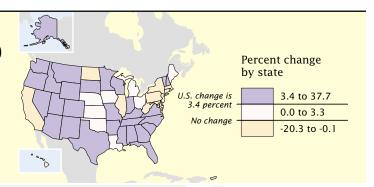


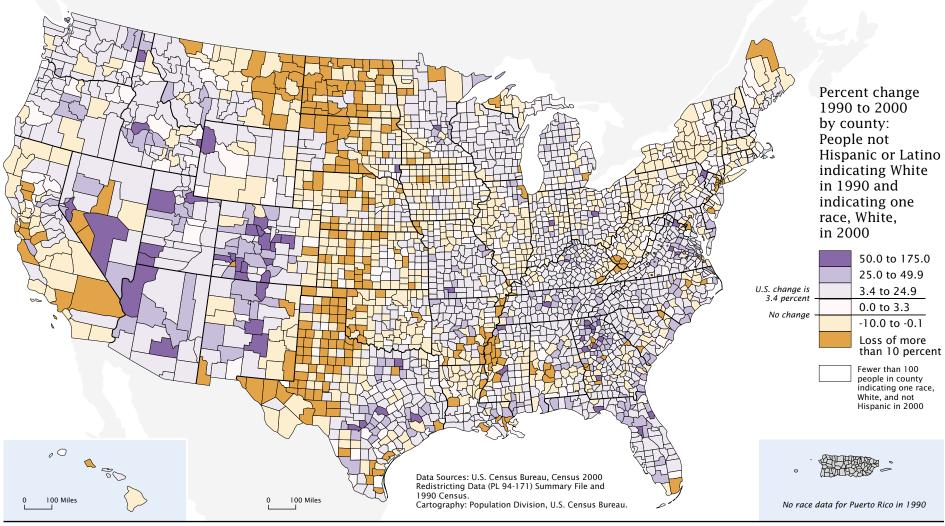
Maps for people indicating one race, White and not Hispanic, followed by maps for people indicating one or more races including White and not Hispanic

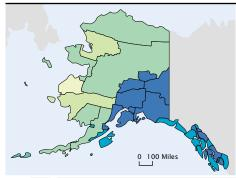
## One Race: White Not Hispanic or Latino Origin



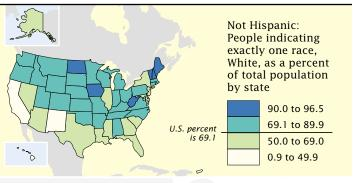
Percent Change, 1990 to 2000
One Race:
White
Not Hispanic or Latino Origin

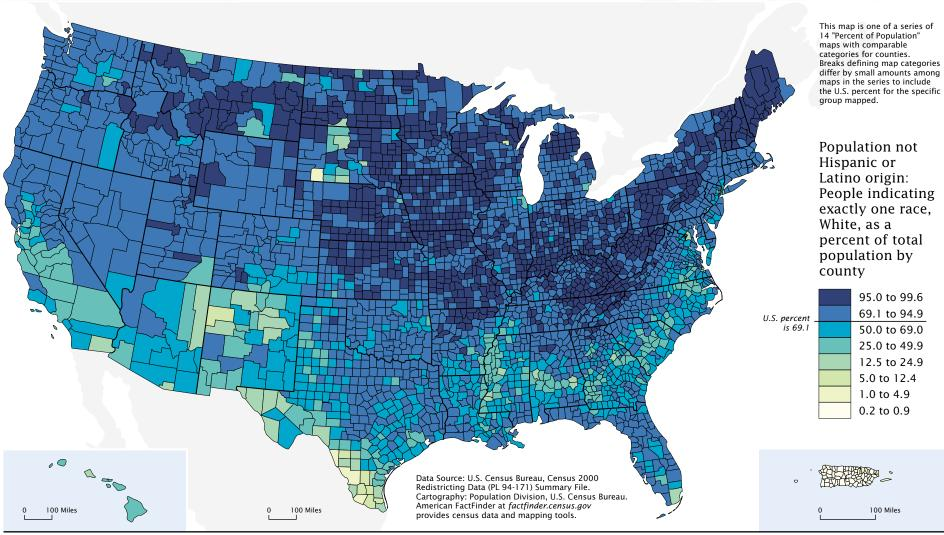


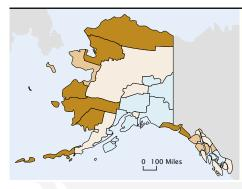




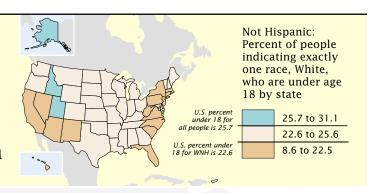
Percent of Population, 2000
One Race:
White
Not Hispanic or Latino Origin

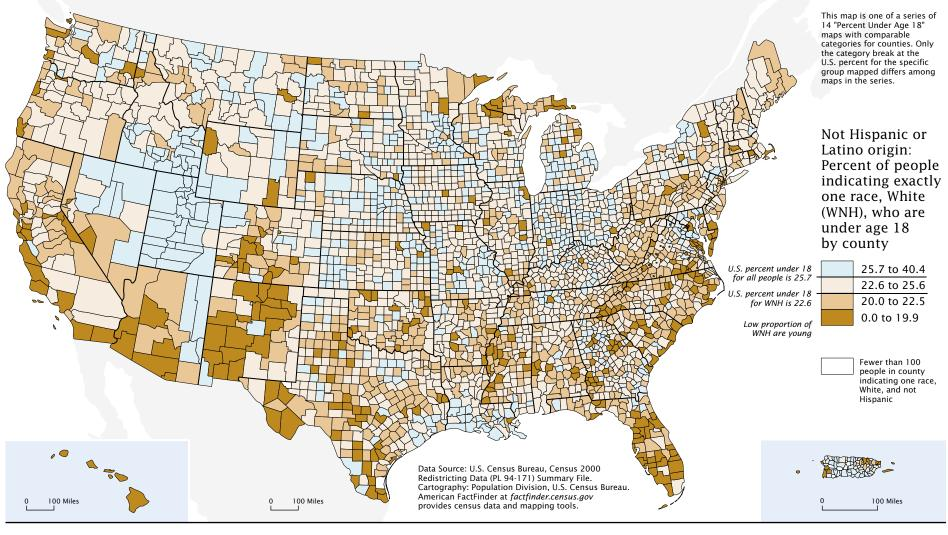


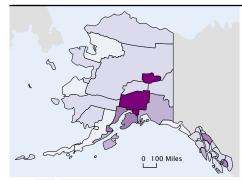




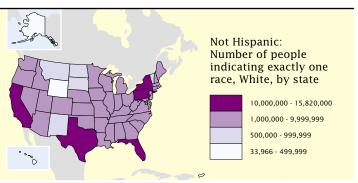
Percent Under Age 18, 2000
One Race:
White
Not Hispanic or Latino Origin

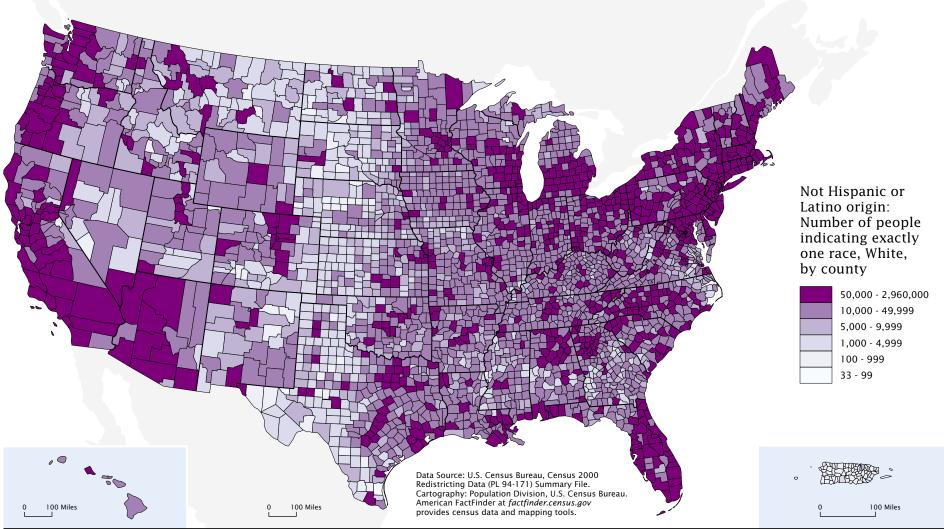


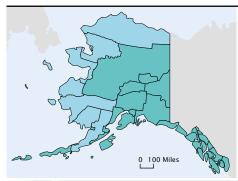




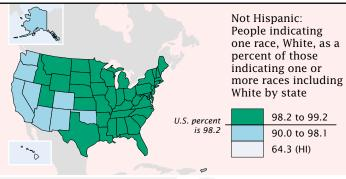
Number of People, 2000
One Race:
White
Not Hispanic or Latino Origin

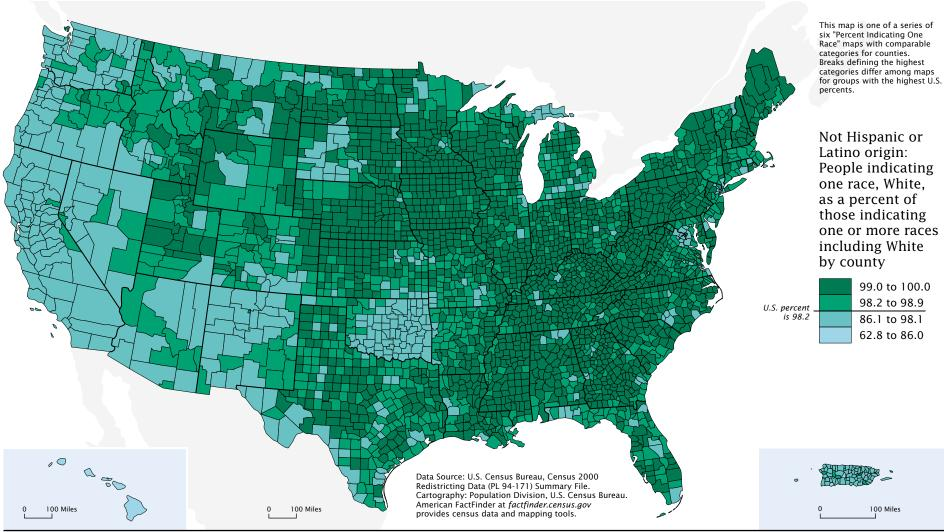






Percent of White, Not Hispanic or Latino Origin Population Indicating One Race, 2000





## One or More Races Including White Not Hispanic or Latino Origin

White

White; Black or African American

White; American Indian and Alaska

Native

White; Asian

White; Native Hawaiian and Other

Pacific Islander

White; Some other race

White; Black; American Indian and

Alaska Native

White; Black; Asian

White; Black; Native Hawaiian and

Other Pacific Islander

White; Black; Some other race

White; American Indian and Alaska

Native; Asian

White; American Indian and Alaska Native; Native Hawaiian and Other

Pacific Islander

White; American Indian and Alaska

Native; Some other race

White; Asian; Native Hawaiian and Other Pacific Islander

White; Asian; Some other race

White; Native Hawaiian and Other Pacific Islander; Some other race

White; Black; American Indian and

Alaska Native; Asian

White; Black; American Indian and Alaska Native; Native Hawaiian and

Other Pacific Islander

White; Black; American Indian and

Alaska Native; Some other race

White; Black; Asian; Native Hawaiian and Other Pacific Islander

White; Black; Asian; Some other race

White; Black; Native Hawaiian and Other Pacific Islander; Some other race

White; American Indian and Alaska Native; Asian; Native Hawaiian and Other Pacific Islander

White; American Indian and Alaska Native; Asian; Some other race White; American Indian and Alaska Native; Native Hawaiian and Other Pacific Islander; Some other race

White; Asian; Native Hawaiian and Other Pacific Islander; Some other race

White; Black; American Indian and Alaska Native; Asian; Native Hawaiian and Other Pacific Islander

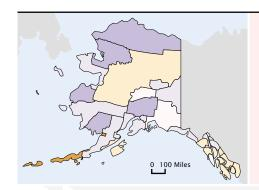
White; Black; American Indian and Alaska Native; Asian; Some other race

White; Black; American Indian and Alaska Native; Native Hawaiian and Other Pacific Islander; Some other race

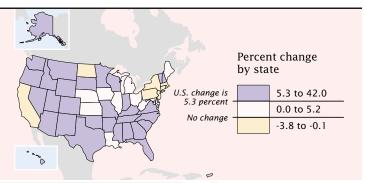
White; Black; Asian; Native Hawaiian and Other Pacific Islander; Some other race

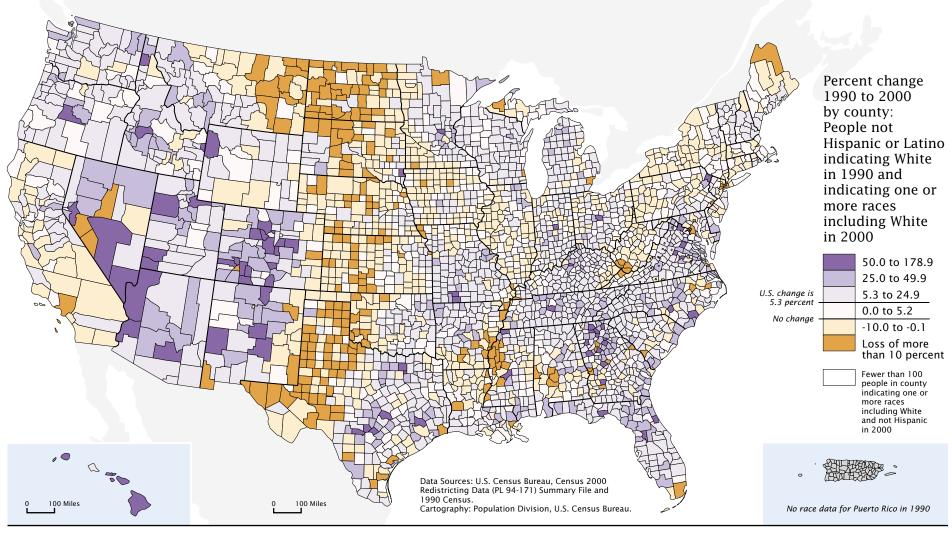
White; American Indian and Alaska Native; Asian; Native Hawaiian and Other Pacific Islander; Some other race

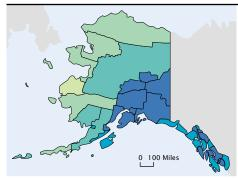
White; Black; American Indian and Alaska Native; Asian; Native Hawaiian and Other Pacific Islander; Some other race



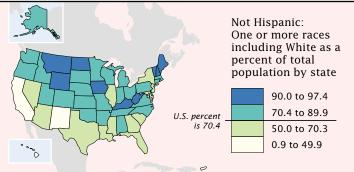
Percent Change, 1990 to 2000
One or More Races Including
White
Not Hispanic or Latino Origin

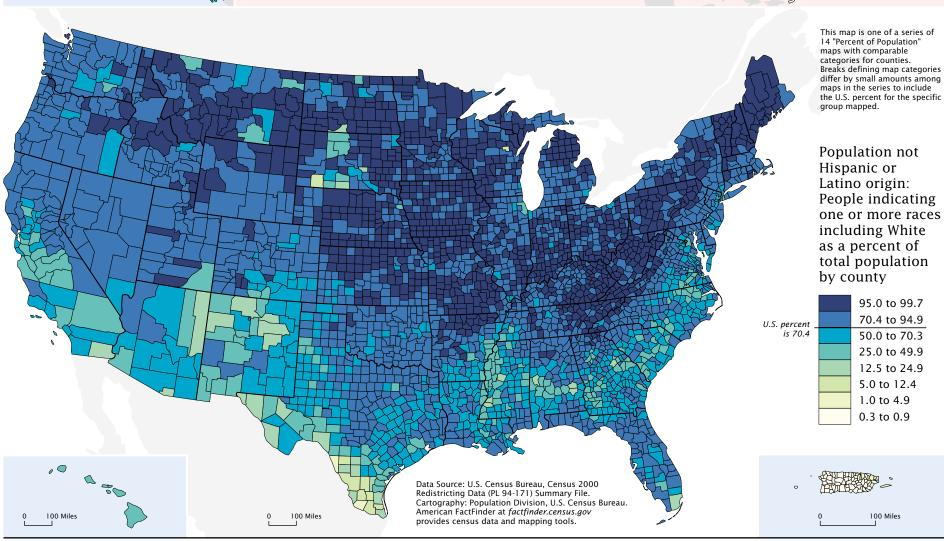


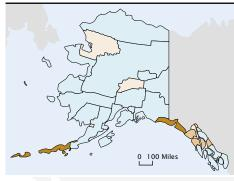




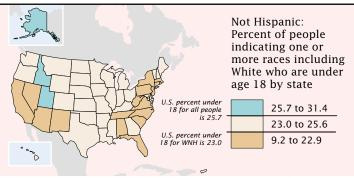
Percent of Population, 2000
One or More Races Including
White
Not Hispanic or Latino Origin

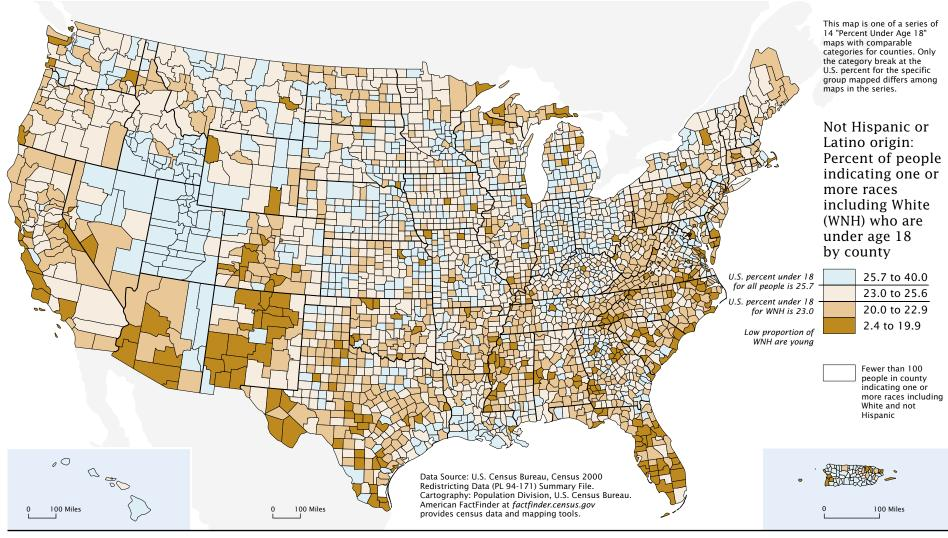


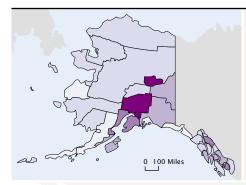




Percent Under Age 18, 2000
One or More Races Including
White
Not Hispanic or Latino Origin







Number of People, 2000
One or More Races Including
White
Not Hispanic or Latino Origin

