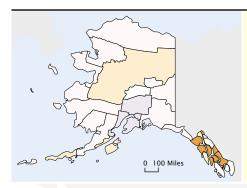
#### American Indian and Alaska Native



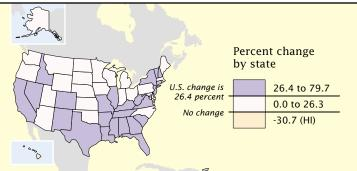
Maps for people indicating one race, American Indian and Alaska Native, followed by maps for people indicating one or more races including American Indian and Alaska Native

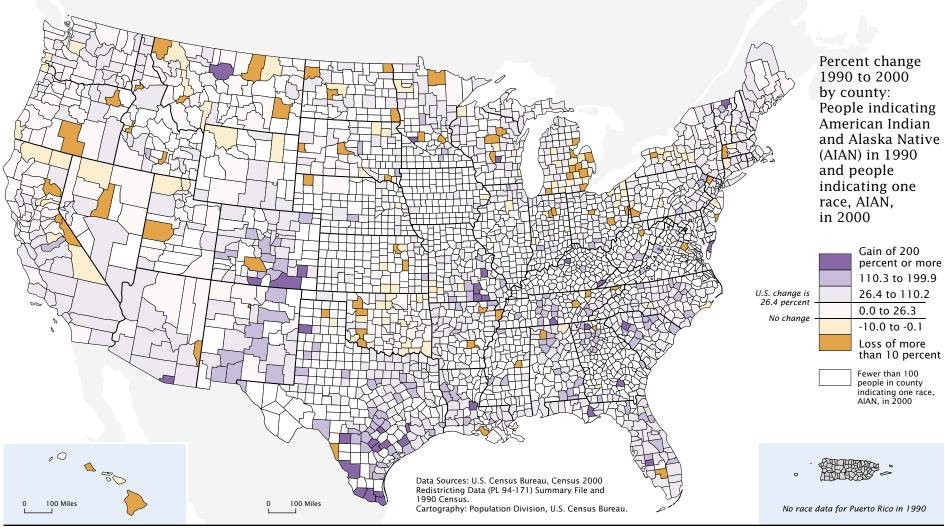
#### One Race: American Indian and Alaska Native

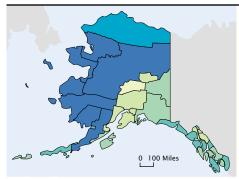


Percent Change, 1990 to 2000 One Race:

American Indian and Alaska Native

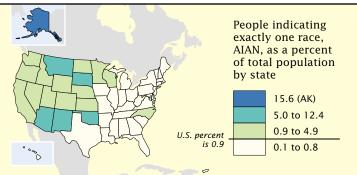


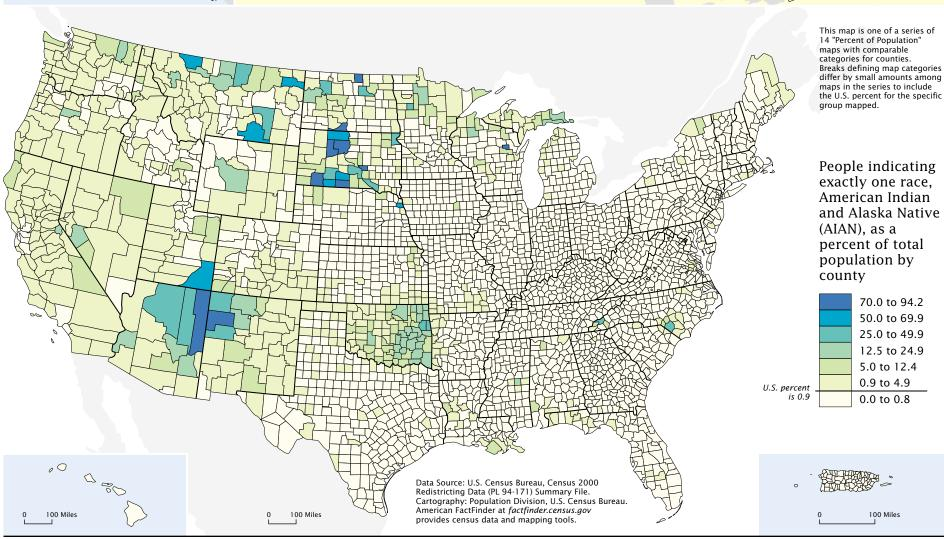


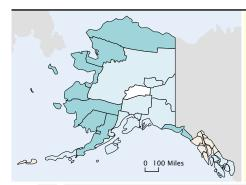


### Percent of Population, 2000 One Race:

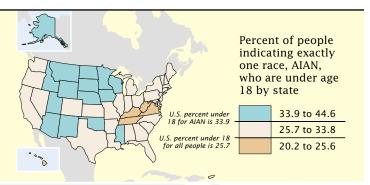
American Indian and Alaska Native

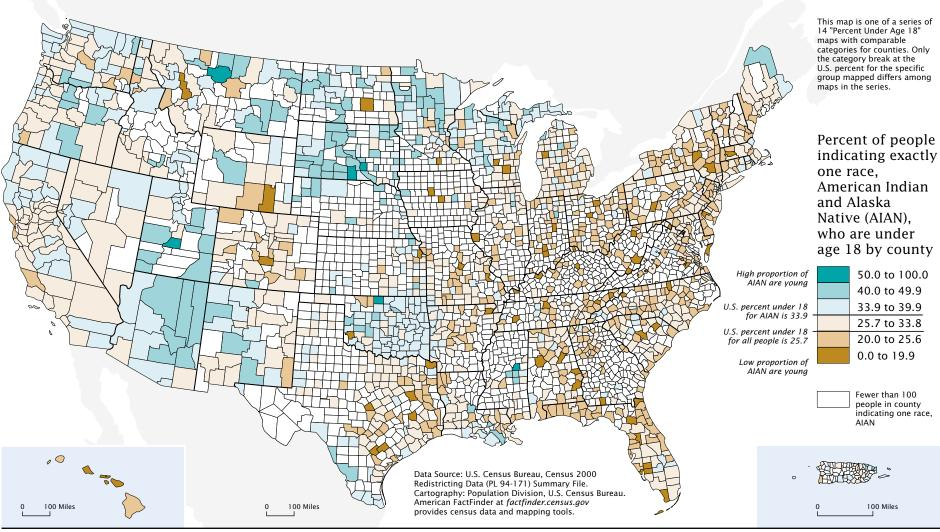


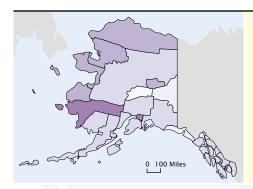




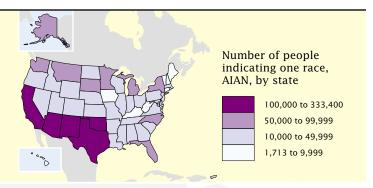
Percent Under Age 18, 2000
One Race:
American Indian and
Alaska Native

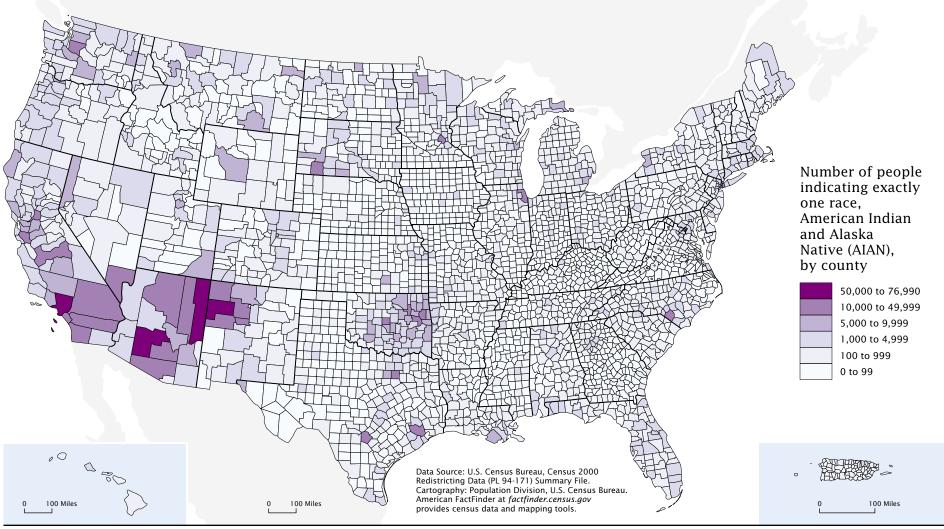


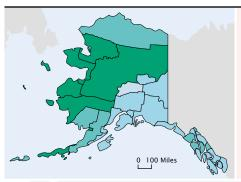




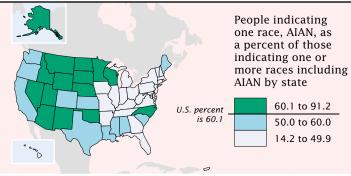
Number of People, 2000 One Race: American Indian and Alaska Native

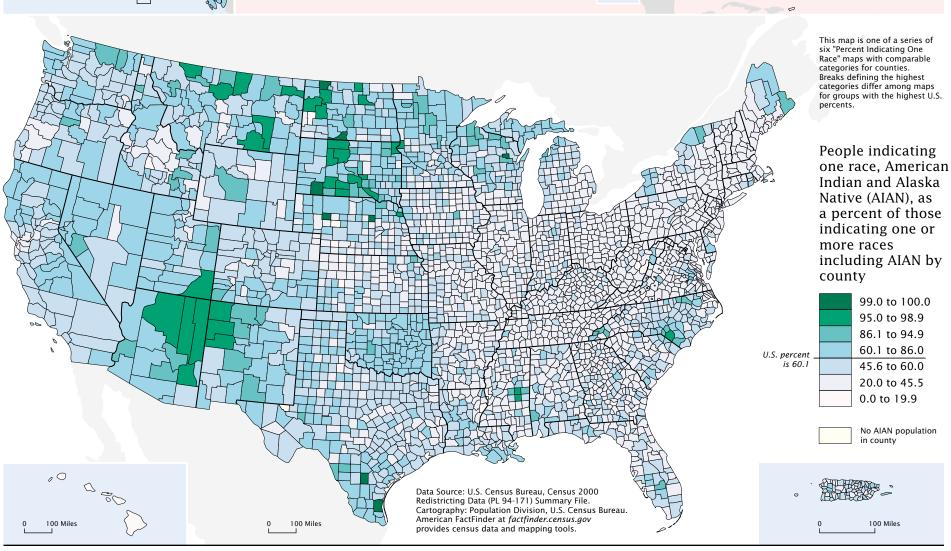






Percent of American Indian and Alaska Native Population Indicating One Race, 2000





#### One or More Races Including American Indian and Alaska Native

American Indian and Alaska Native

American Indian and Alaska Native; White

American Indian and Alaska Native; Black or African American

American Indian and Alaska Native; Asian

American Indian and Alaska Native; Native Hawaiian and Other Pacific Islander

American Indian and Alaska Native; Some other race

American Indian and Alaska Native; White; Black

American Indian and Alaska Native; White; Asian

American Indian and Alaska Native; White; Native Hawaiian and Other Pacific Islander

American Indian and Alaska Native; White: Some other race

American Indian and Alaska Native; Black: Asian

American Indian and Alaska Native; Black; Native Hawaiian and Other Pacific Islander American Indian and Alaska Native; Black; Some other race

American Indian and Alaska Native; Asian; Native Hawaiian and Other Pacific Islander

American Indian and Alaska Native; Asian; Some other race

American Indian and Alaska Native; Native Hawaiian and Other Pacific Islander; Some other race

American Indian and Alaska Native; White; Black; Asian

American Indian and Alaska Native; White; Black; Native Hawaiian and Other Pacific Islander

American Indian and Alaska Native; White; Black; Some other race

American Indian and Alaska Native; White; Asian; Native Hawaiian and Other Pacific Islander

American Indian and Alaska Native; White; Asian; Some other race

American Indian and Alaska Native; White; Native Hawaiian and Other Pacific Islander; Some other race

American Indian and Alaska Native; Black; Asian; Native Hawaiian and Other Pacific Islander American Indian and Alaska Native; Black; Asian; Some other race

American Indian and Alaska Native; Black; Native Hawaiian and Other Pacific Islander; Some other race

American Indian and Alaska Native; Asian; Native Hawaiian and Other Pacific Islander; Some other race

American Indian and Alaska Native; White; Black; Asian; Native Hawaiian and Other Pacific Islander

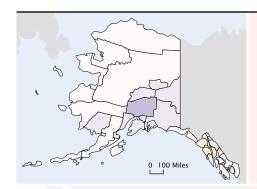
American Indian and Alaska Native; White; Black; Asian; Some other race

American Indian and Alaska Native; White; Black; Native Hawaiian and Other Pacific Islander; Some other race

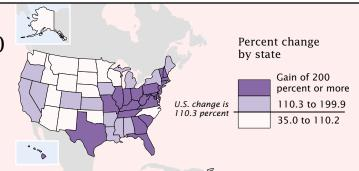
American Indian and Alaska Native; White; Asian; Native Hawaiian and Other Pacific Islander; Some other race

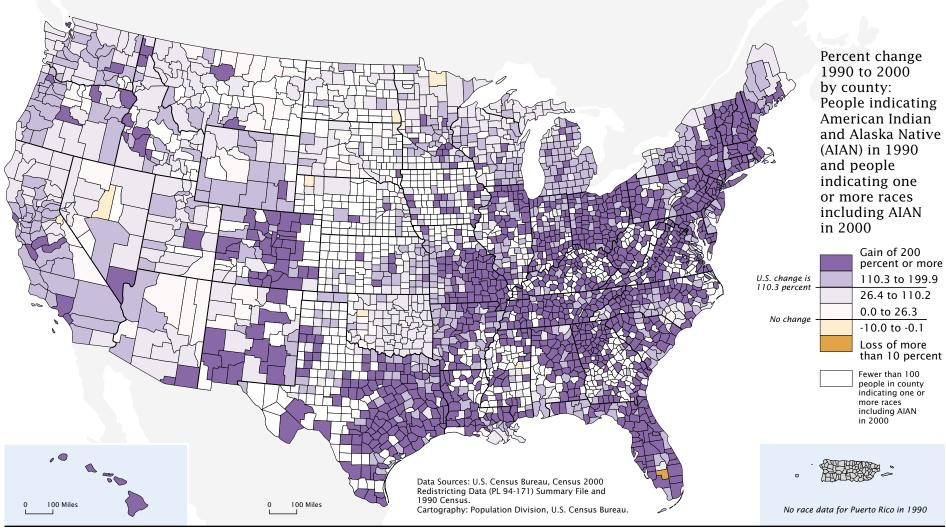
American Indian and Alaska Native; Black; Asian; Native Hawaiian and Other Pacific Islander; Some other race

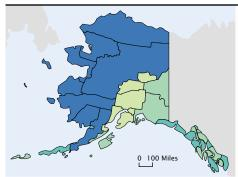
American Indian and Alaska Native; White; Black; Asian; Native Hawaiian and Other Pacific Islander; Some other race



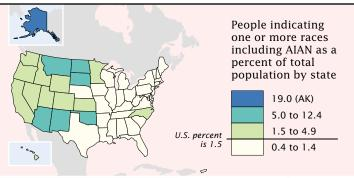
## Percent Change, 1990 to 2000 One or More Races Including American Indian and Alaska Native

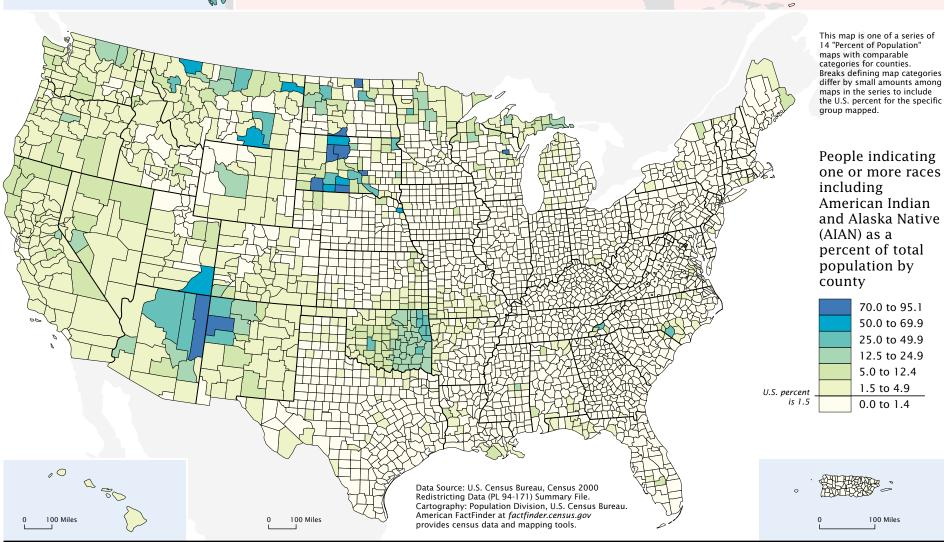






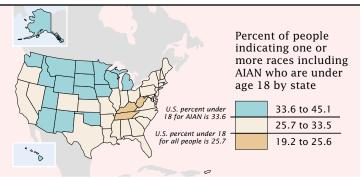
# Percent of Population, 2000 One or More Races Including American Indian and Alaska Native

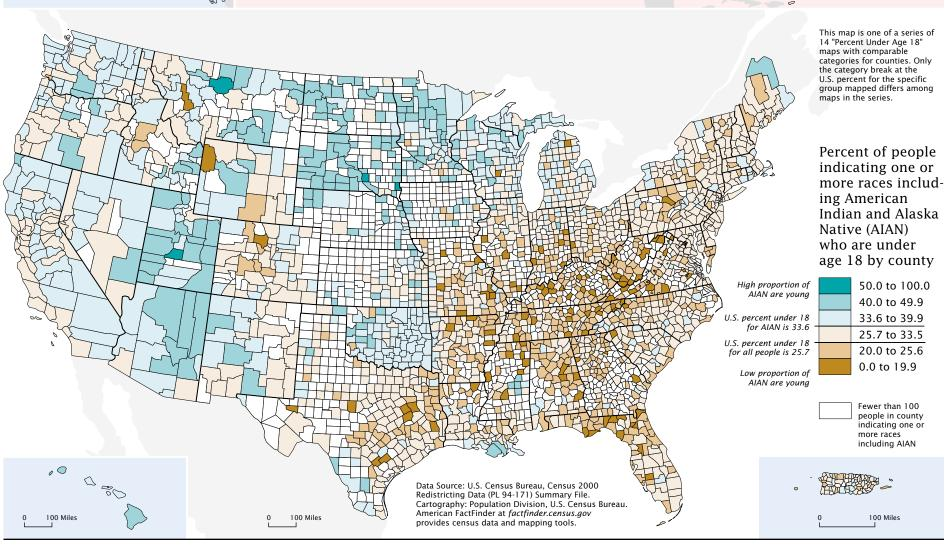


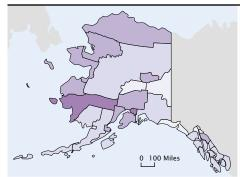




### Percent Under Age 18, 2000 One or More Races Including American Indian and Alaska Native







## Number of People, 2000 One or More Races Including American Indian and Alaska Native

