Black or African American

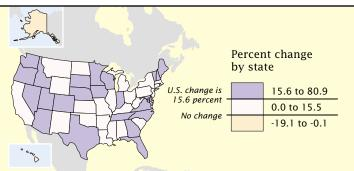


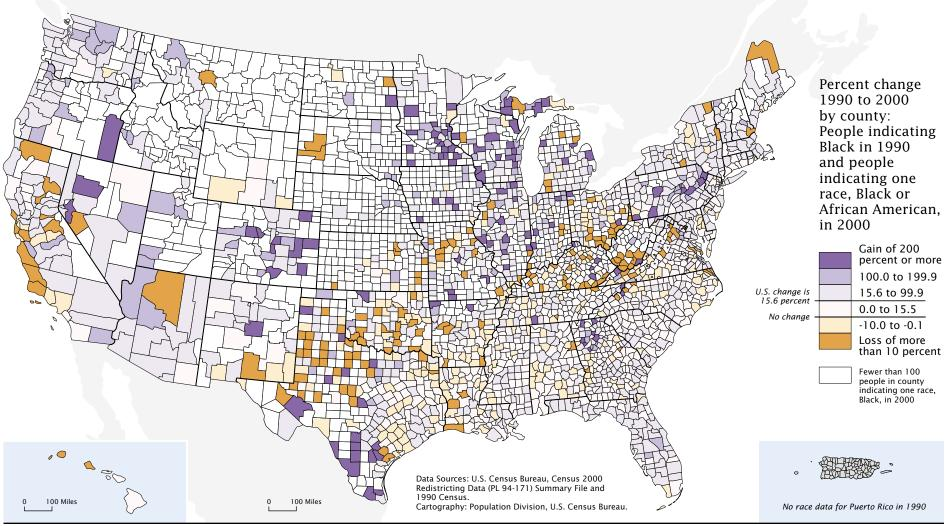
Maps for people indicating one race, Black or African American, followed by maps for people indicating one or more races including Black or African American

One Race: Black or African American



Percent Change, 1990 to 2000 One Race: Black or African American

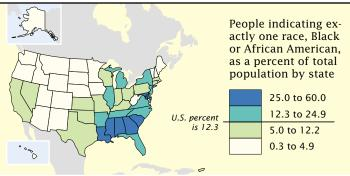


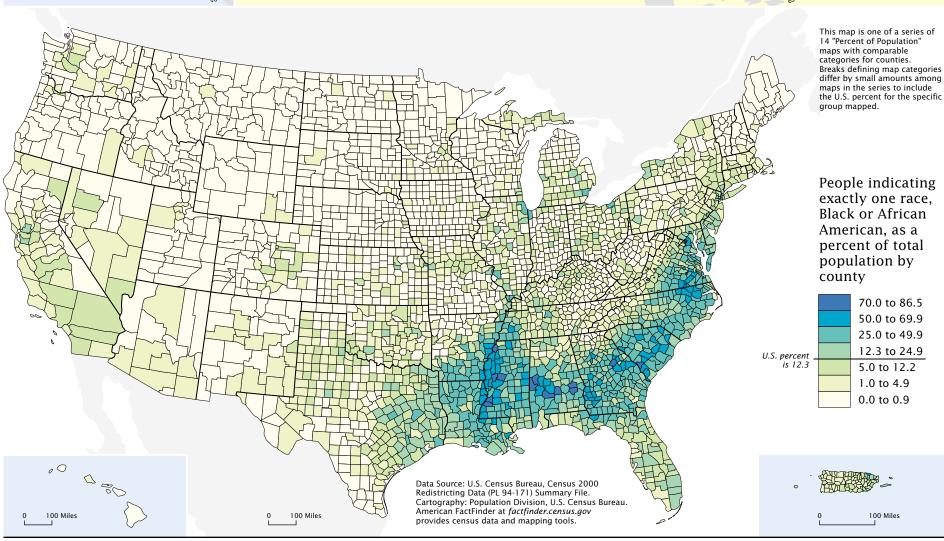




Percent of Population, 2000

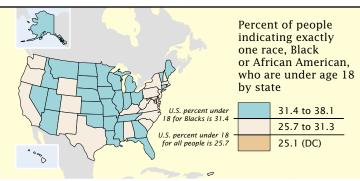
One Race:
Black or African American

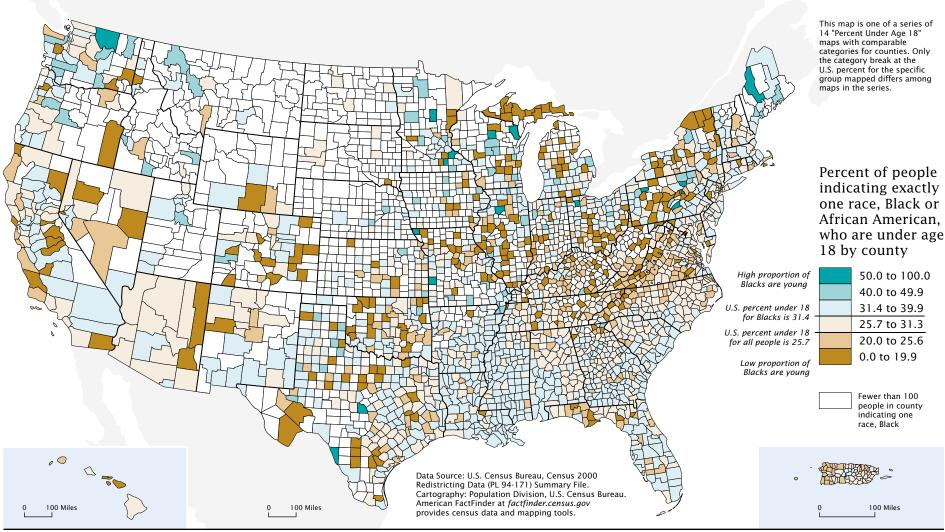






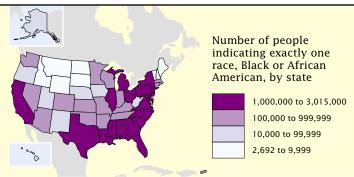
Percent Under Age 18, 2000 One Race: Black or African American

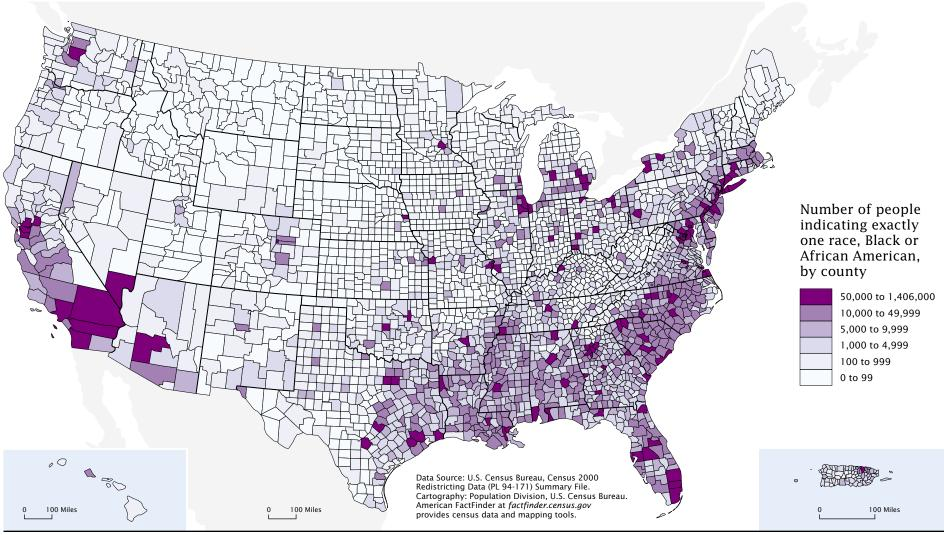


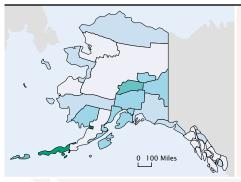




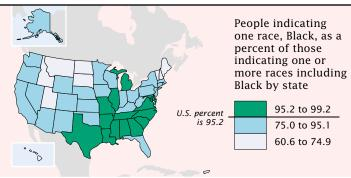
Number of People, 2000 One Race: Black or African American

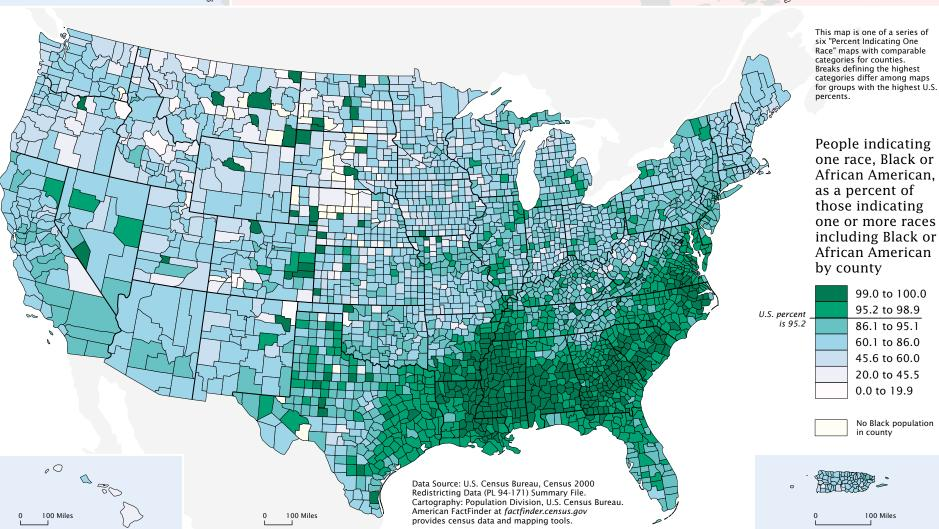






Percent of Black or African American Population Indicating One Race, 2000





One or More Races Including Black or African American

Black or African American

Black; White

Black; American Indian and Alaska Native

Black; Asian

Black; Native Hawaiian and Other Pacific Islander

Black; Some other race

Black; White; American Indian and Alaska Native

Black; White; Asian

Black; White; Native Hawaiian and Other Pacific Islander

Black; White; Some other race

Black; American Indian and Alaska Native; Asian

Black; American Indian and Alaska Native; Native Hawaiian and Other Pacific Islander

Black; American Indian and Alaska Native; Some other race Black; Asian; Native Hawaiian and Other Pacific Islander

Black; Asian; Some other race

Black; Native Hawaiian and Other Pacific Islander; Some other race

Black; White; American Indian and Alaska Native; Asian

Black; White; American Indian and Alaska Native; Native Hawaiian and Other Pacific Islander

Black; White; American Indian and Alaska Native; Some other race

Black; White; Asian; Native Hawaiian and Other Pacific Islander

Black; White; Asian; Some other race

Black; White; Native Hawaiian and Other Pacific Islander; Some other race

Black; American Indian and Alaska Native; Asian; Native Hawaiian and Other Pacific Islander

Black; American Indian and Alaska Native; Asian; Some other race

Black; American Indian and Alaska Native; Native Hawaiian and Other Pacific Islander; Some other race Black; Asian; Native Hawaiian and Other Pacific Islander; Some other race

Black; White; American Indian and Alaska Native; Asian; Native Hawaiian and Other Pacific Islander

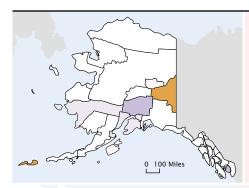
Black; White; American Indian and Alaska Native; Asian; Some other race

Black; White; American Indian and Alaska Native; Native Hawaiian and Other Pacific Islander; Some other race

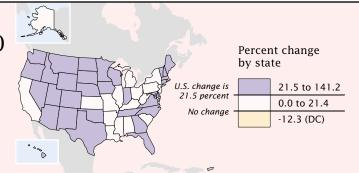
Black; White; Asian; Native Hawaiian and Other Pacific Islander; Some other race

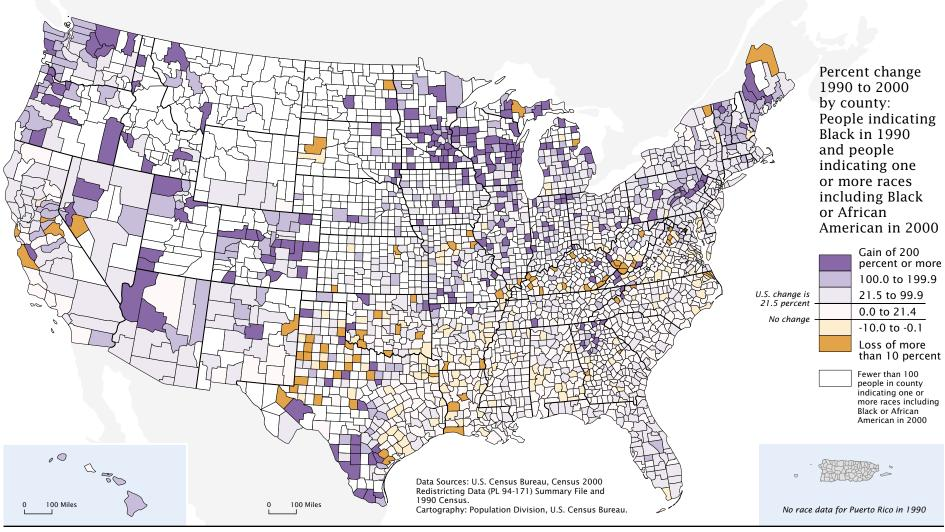
Black; American Indian and Alaska Native; Asian; Native Hawaiian and Other Pacific Islander; Some other race

Black; White; American Indian and Alaska Native; Asian; Native Hawaiian and Other Pacific Islander; Some other



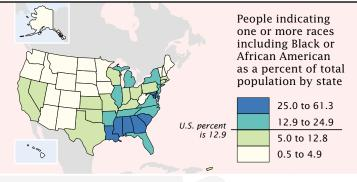
Percent Change, 1990 to 2000 One or More Races Including Black or African American

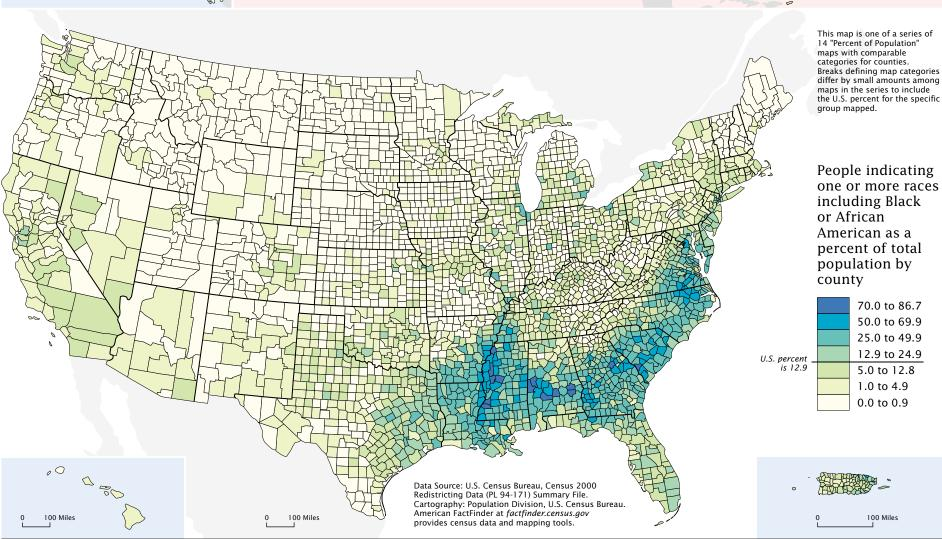






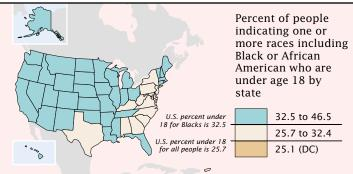
Percent of Population, 2000 One or More Races Including Black or African American

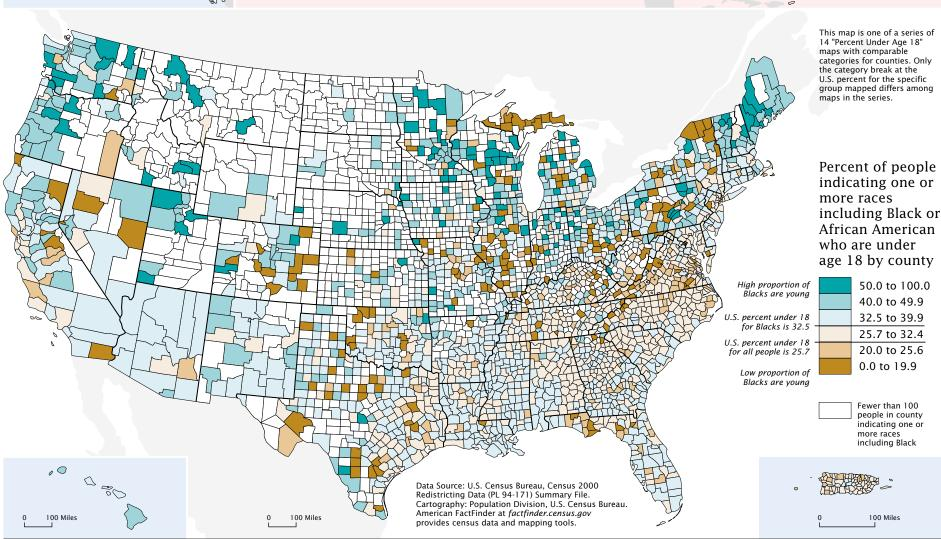


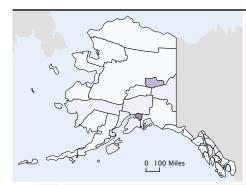




Percent Under Age 18, 2000 One or More Races Including Black or African American







Number of People, 2000 One or More Races Including Black or African American

